Application-Specific Communication Systems for Clusters

Antônio Augusto Fröhlich

Laboratory for Software/Hardware Integration, Federal University of Santa Catarina 88040-900 Florianópolis - SC, Brazil

Abstract

Several communication systems that claim to support high performance computing in clusters focus on "the best" solution for a given host/network architecture. However, a definitive best solution, independently of how fine-tuned to the underlying hardware it is, cannot exist, whereas parallel applications simply communicate differently. In this paper, we describe a design method that enables the construction of communication systems as an assemblage of adaptable components that can be configured to closely match the demands of given applications. We also describe the deployment of this method in the EPOS project, which delivers automatic-generated, application-tailored runtime support systems, including a communication system for the MYRINET high-speed network.

Keywords: runtime system design, cluster computing, user-level communication.

1 Introduction

The parallel computing community has been using clusters of commodity computers as an alternative to expensive massively parallel processors for several years by now. The results obtained meanwhile, both positive and negative, usually lead to the same element: inter-node communication. This fact has encouraged enormous efforts to improve communication performance in these clusters. From the hardware point of view, high-speed networks and fast buses yield low-latency and high-bandwidth, while from the software point of view, *user-level communication* [2] enables applications to access the network without operating system intervention and significantly reduces the software overhead on communication. Combined, these advances left behind the giga-bit-per-second, application-toapplication communication bandwidth barrier.

Nevertheless, good communication performance is hard to obtain when dealing with anything but the test applications supplied by the communication package developers. Real applications, not seldom, present disappointing performance. We believe this performance drawback to originate in the attempt of delivering generic communication solutions. Most high performance communication systems are looking for "the best" solution for a given architecture. However, a definitive best solution, independently of how fine-tuned to the underlying architecture it is, cannot exist, whereas parallel applications simply communicate in different ways. Aware of this, many communication packages claim to be "minimal basis", upon which applicationoriented abstractions can (have to) be implemented. Once more, there cannot be a best minimal basis for all possible communication strategies.

If applications communicate in different ways, we have to deliver each one a tailored communication system that satisfies its requirements, and nothing but its requirements. Of course we cannot implement a new communication system for each application, what we can do is to design the communication system in such a way that it can be tailored to any given application. In the EPOS project [5] we developed a novel design method that is able to accomplish this duty. EPOS consists of a collection of components, a component framework, and tools to support the automatic construction of a variety of runtime systems, including complete operating systems. This paper focuses on EPOS communication system, which has been implemented for a cluster of PCs interconnect by a MYRINET high-speed network.

2 Application-Oriented Design

Application-Oriented System Design (AOSD) is a novel system design method that, as the name suggests, has a strong compromise with applications. Its main goal is to produce runtime support systems that can be tailored to fulfill the requirements of particular applications. Accomplishing this task begins with the decomposition of the problem domain in abstractions that are natural to application programmers. This is exactly the decomposition strategy promoted by Object-Oriented Design and may sound obvious to application designers, but most runtime systems designers simply neglect the problem domain analysis and let implementation details, such as target hardware architecture, programming languages, and standardized interfaces, guide the design process. Application programmers, not seldom, end up with runtime systems that barely resembles the original domain.

The next step is to model software components that properly capture the abstractions of the decomposed problem domain. Generic components, that encapsulate all perspectives of an abstraction in a single entity, are not an alternative, since we want components to closely match the needs of particular applications. We would rather apply

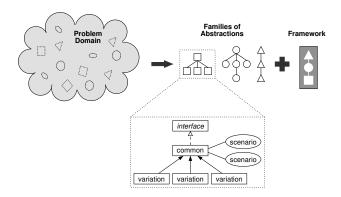


Figure 1: An overview of Application-Oriented System Design (AOSD).

the commonality and variability analysis of *Family-Based Design* to yield a family of abstractions, with each member capturing a significant variation and shaping a component. This approach has the inconvenient of generating a high number of components, hence increasing the complexity of the composition process. We handle this problem by exporting all members of a family via the same *inflated interface*. In a system designed accordingly, adequate members of each required family can be automatically select by a tool that performs syntactical analysis of the corresponding application's source code.

By demanding this or that abstraction, an application, directly or indirectly, dictates an execution scenario. For example, an application may require a communication mechanism to join a multithreaded scenario. Modeling scenario specific aspects like this as part of abstractions impacts reusability and generates an undesirably large amount of scenario-dependent implementations. Conversely, scenario-independent abstractions can be achieved if only the variations that are inherent to them are allowed to shape family members, while variations occasioned by external factors are encapsulated in separate constructs. This separation enables components to be reused in several distinct scenarios, some of which unknown at the time the abstraction was modeled. In our method, scenario adapters encapsulate scenario specificities on a per-abstraction basis in a fashion similar to collaborations in Collaboration-Based Desig. One could say that an abstraction collaborates in a scenario. This separation of abstraction intrinsics from scenario aspects is also pursued by Aspect-Oriented Programming, nevertheless, although aspect-oriented programming gives means to support this separation, it does not yet feature a design method.

After decomposing the problem domain in scenarioindependent abstractions and scenario-adapters, organizing the solution domain accordingly becomes straightforward. Inflated interfaces hide most details of the solution domain by exporting all members of a family of abstractions, as well as the respective scenario adapters, through a single interface that is natural to application programmers, for it derives directly from the application domain. What is missing to deliver a true application-oriented runtime system is a way to assemble components together correctly and efficiently. By correct assemblage we mean preserving the individual semantics of each component in the presence of others and under the constraints of an execution scenario. By efficient assemblage we mean preserving their individual performance in the target composition.

One possibility to produce correct compositions is to capture a reusable system architecture in a *component framework*. A framework enables system designers to pre-establish the relationships among the abstractions and therefore can prevent misbehaved compositions. Furthermore, a framework can be defined in terms of scenario adapters as to achieve higher levels of adaptability. Efficient compositions can be accomplished if the framework uses *Generative Programming* techniques, such as *static metaprogramming* [4]. Since static metaprogrammed framework can avoid most of the overhead typical of traditional object-oriented frameworks, producing component assemblages without incurring in runtime overhead.

In brief, *Application-Oriented System Design* is a multiparadigm design method that combines elements of Family-Based Design, Object-Oriented Design and Collaboration-Based Design with Aspect-Oriented Programming and Generative Programming techniques to produce runtime systems that can be tailored to particular applications. The deployment of this method to the design of EPOS communication system will be demonstrated next.

3 Design

EPOS communication system has been designed according to the guidelines of Application-Oriented System Design. By decomposing the domain of high-performance cluster communication, we obtained two families of abstractions: Network and Communicator. The first family abstracts the physical network as a logical device able to handle one of the following strategies: *datagram, stream, active message* (AM), *asynchronous remote copy* (ARC), or *distributed shared memory* (DSM). Since system abstractions are to be independent from execution scenarios, aspects such as access control, reliability, error detection and correction, and sharing are not modeled as properties of Network, but as "decorations" that can be added by scenario adapters. EPOS family of Networks is depicted in figure 2.

For most of EPOS system abstractions, architectural aspects are also modeled as part of the execution scenario, however, network architectures vary drastically and implementing portable abstractions would certainly push performance bellow the level demanded by the parallel applications running on the cluster. As an example, consider the architectural differences between MYRINET and SCI: a portable active message abstraction would underestimate MYRINET, while a portable asynchronous remote copy ab-

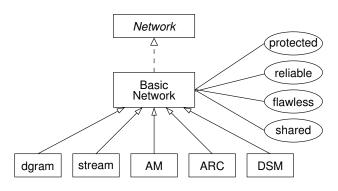


Figure 2: The Network family.

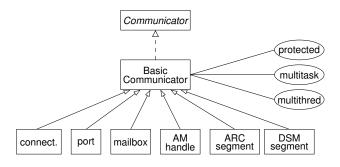


Figure 3: The Communicator family.

straction would misuse SCI. Therefore the family of *network* abstractions will be specially implemented for the desired network architectures. Some family members that are not directly supported by the architecture will be emulated, because we believe that, if the application really needs (or wants) them, it is better to emulate them close to the hardware.

The second family of abstractions deals with communication end-points. These are the abstractions effectively used by applications to communicate with each other. EPOS family of Communicators is shown in figure 3 and has the following members: *connection*, *port*, *mailbox*, *active message handle*, *asynchronous remote copy segment*, and *distributed shared memory segment*. Again, scenario dependencies such as access control, multitasking and multithreading are modeled as scenario adapters.

These two families, when entirely implemented for several network architectures, will yield a large number of components that have to be arranged together in order to produce an application-oriented communication system. Even if visual selection tools can easy the selection and composition process, most application programmers will still be bothered by it. Application-Oriented System Design proposes all members of a family to be exported through a single, inflated interface. In this way, application programmers can design and implement their applications referring to the inflated interface and ignoring the properties that characterize each family member. Actually, the programmer catches a comprehensive perspective of the family, as though a super-component were available, and

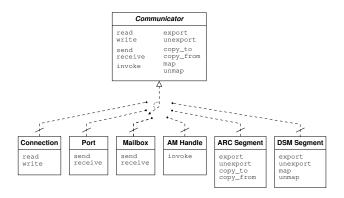


Figure 4: The Communicator inflated interface and its realizations.

uses the operations that better match the application. Figure 4 depicts the inflated interface of the Communicator family and its principal realizations.

The process of binding an inflated interface to one of its realizations can be automated if we are able to clearly distinguish one realization from another. In EPOS, we identify abstraction realizations by the signatures of their methods. By doing so, an automatic tool can carry out a syntactical analysis of the application to define which signatures have been referred to. Latter it can select the most adequate realizations for the corresponding inflated interfaces. In EPOS, the binding of inflated interfaces to the respective realizations is done by editing a single key table, what makes conditional compilation and "makefile" customization unnecessary.

If two realizations present the same set of signatures, as it is the case for Port and Mailbox in figure 4, then a syntactical analysis of the application may not be sufficient to decide for one of them, and user intervention may be required. Nevertheless, although Port and Mailbox differ only semantically¹, the syntactical analysis of other components may render one possibility invalid. For example, if the application is known to execute on a single-task-pernode basis, a scenario with multiple receivers is not possible, breaking the tie in favor of Port.

The set of selected family members, in addition to information obtained from the user, defines an execution scenario for the application. As proposed by Application-Oriented System Design, scenario peculiarities are applied to abstractions by means of scenario adapters. In EPOS, a scenario adapter wraps an abstraction as to enclose invocations of its operations between the enter and leave scenario primitives. Besides enforcing scenario specific semantics, a scenario adapter can also extend the state and behavior of an abstraction, for it inherit from both scenario and abstraction. For example, all abstractions in a scenario may be tagged with a capability to accomplish access control.

An application-oriented communication system can be

¹Both Port and Mailbox support multiple senders, but the first supports a single receiver, while the second support multiple receivers too.

produced by arranging the proper components in the statically metaprogrammed framework of EPOS, which is defined as a collection of interrelated scenario adapters. Scenario adapters are modeled as parametrized classes that take a selected component (family member) as parameter, so that the metaprogram can configure them when the system is compiled. Input to the metaprogram is a table of mappings between inflated interfaces and realizations and a description of system-wide properties, such as target architecture, protection, concurrency, etc. The resulting system includes only the components needed to support the corresponding application in the respective execution scenario.

4 Implementation

Following the design described earlier, EPOS is being implemented as a collection of components, a framework, and tools that support the automatic generation of application-oriented runtime support systems. The system can currently run in about a dozen of architectures, with IX86 being the most relevant for this paper.

EPOS components are implemented in C++ and described in XML. The XML description is used by the tools that support the automatic generation of the runtime system. EPOS framework is also implemented in C++, but mainly with its built-in static metalanguage. Tools to proceed syntactical analysis of applications, to configure the target system, and to check configuration dependencies are available. If these tools fail to completely configure the system, user intervention is requested via an interactive, graphical tool that supports system adjustments. EPOS family of communication abstractions is currently being implemented for the MYRINET high-speed network [3].

4.1 Platform Overview

EPOS communication system was initially implemented within the scope of Project SNOW [6], which aimed at matching the knowledge of a skilled supercomputer design team² with the technological challenges of ordinary clusters. The clusters build for the project were all based on commodity PCs, but explored distinct high-speed network architectures.

The forthcoming results pertain EPOS implementation for MYRINET network. The network interface card in each node of our cluster has a processor, namely the LANai 4.1, 1 MB of memory and three DMA engines, respectively for transferring data between main memory and the memory on the network interface card, to send data to the network, and to receive data from the network. These DMA controllers can operate in parallel and perform two memory accesses per processor cycle. The memory on the MYRINET card is used to store the LANai control program

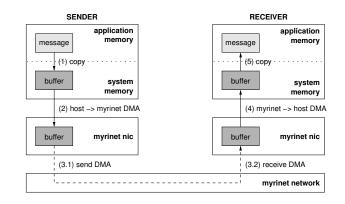


Figure 5: Steps involved in a message exchange.

and as communication buffer as well; it is also mapped into the main processor's address space, thus enabling data transfers via programmed I/O.

A simple message exchange can be accomplished by using either programmed I/O or DMA to write the message into the memory on the MYRINET card, and then signaling to the control program, by writing a shared flag, that a message of a given size is available in a certain memory location. The control program can then generate a message header with routing information and configure the send DMA controller to push the message into the network. The receiver side can be accomplished in a similar way, just adding a signal to the main processor to notify that a message has arrived. This can be done either by a shared flag polled by the main processor or via interruptions.

If the memory management scheme adopted on the host uses logical address spaces that are not contiguously mapped into memory, additional steps have to be included in order to support DMA. EPOS can be configured to support either a single task (the typical case for MPI applications running on single processor nodes) or several tasks per node. The IX86-native, single-task version does not need any additional step, since logical and physical address spaces do match. The multi-tasking and LINUXguest versions, however, allocate a contiguous buffer, of which the physical address is known, and give programmers two alternatives: write messages directly into the allocated buffer; or have messages copied into it.

Figure 5 depicts a message exchange between two applications (including the additional copies). The data transfer rate for each stage has been obtained and is approximately the following: 140 MB/s for the copy stages 1 and 5; 130 MB/s for the host/MYRINET DMA stages 2 and 4; and 160 MB/s for the send and receive DMA stages 3.1 and 3.2. Therefore, the total data transfer rate is limited to 130 MB/s by the host/MYRINET DMA stages.

4.2 Communication Pipeline

In order to deliver applications a communication bandwidth close to the 130 MB/s limit imposed by the hard-

²The software team behind SNOW were the developers of PEACE, the operating system for the MANNA and POWERMANNA supercomputers.

ware, the software overhead must be reduced to an insignificant level. Fortunately, a careful implementation and several optimization can help to get close to this limit. To begin with, the DMA controllers in the MYRINET card are able to operate in parallel, so that stages 2 and 3.1 of figure 5, as well as stages 4 and 3.2, can be overlapped. However, these stages are not intrinsically synchronous, i.e., there is no guarantee that starting stage 3.1 just after starting stage 2 will preserve message integrity. Therefore, overlapping is only possible for different messages or, what is more interesting, different pieces of a message. We took advantage of this architectural feature to implement a communication pipeline.

EPOS communication pipeline for MYRINET has been designed considering the time messages of different sizes spend at each stage of figure 5. This delay includes the overhead for the stage (per-packet cost) and its effective data transfer rate (per-byte cost). It is important to notice that the overhead includes synchronization operations and the waiting time for the next stage to become available. According to MYRINET documentation, the delay between stages 3.1 and 3.2 is of 0.5 μ s per switch hop. As this latency is much smaller then any other in the pipeline, we will consider stages 3.1 and 3.2 to completely overlap each other, hence yielding a single pipeline stage 3. Similar pipeline architectures are used by the BIP [9] and by the PM [10] user-level communication packages for MYRINET.

A message sent through the network is now split in small packets that move through the stages of the pipeline. In order to sustain a transfer rate close to the maximum, at least two requirements must be fulfilled: first, the number of packets must be at least equal to the depth of the pipeline (five in our case), and second, the packet length must be such as to minimize the total message transmission time. As described in [1], we analytically obtained the optimal packet size for several message lengths in order to implement an adaptive pipeline that automatically selects the appropriate packet size according to the message length, thus minimizing the message transfer latency.

4.3 Short Messages

Although the pipeline described above has a very low intrinsic overhead, programming DMA controllers and synchronizing pipeline stages may demand more time than it is necessary to send a short message via programmed I/O. In order to optimize the transfer of short messages using programmed I/O, which usually has a mediocre performance on PCs, we instructed our processors to collect individual write transactions that would traverse the PCI bridge to form 32 bytes chunks. Each chunk is then transferred in a burst transaction. This feature is enabled by selecting a "combine" cache policy for the pages that map the memory on the MYRINET card into the address space of the process. For the current implementation, messages

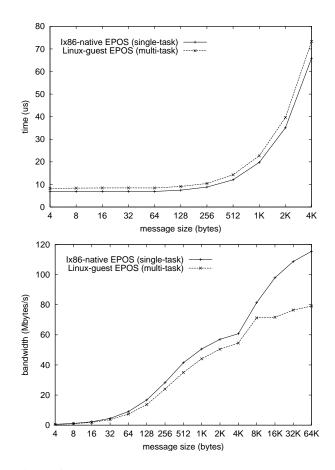


Figure 6: Datagram/Port one-way latency (left) and bandwidth (right).

shorter than 256 bytes are transferred in this way.

5 Evaluation

EPOS communication system was evaluated in terms of performance by comparing message latency and sustained bandwidth at application level to those of LINUX. This was arranged by having a synthetic benchmarking application to run natively on the cluster and then on a light emulation layer on LINUX. The benchmark used the Datagram Network, and the Port Communicator. Figure 6 shows the latency and the bandwidth available to these applications as function of the size of the messages they exchange.

Even if the emulated version suffers from some additional overhead, the native version showed significant performance improvements. This advantage arises from the contiguous memory allocation method adopted, which allows the DMA engines on the MYRINET card to be programmed with logical addresses and eliminates the copy stage of the pipeline (see figure 5). This difference can be even more expressive if the applications are multithread, since the copy stages of the pipeline commence to concur with application threads for processor time and specially for memory bandwidth. This can render our pipeline architecture ineffective. Nevertheless, most parallel applications execute on a single-task-per-node basis and will benefit from the single-task versions of EPOS. Other communication systems, such as the Berkeley Active Messages [7], Illinois Fast Messages [8], Real World Computing Partnership PM [10], and BIP [9], run exclusively on top of an ordinary operating system, such as UNIX or WINDOWS NT, and have no alternative to escape this situation.

Furthermore, EPOS quality evaluation is not restricted to performance. Because only the components effectively required by the applications are included, the resulting system is usually extremely compact. The system in the example above, which in addition to communication also includes process and memory management, has a size of 11 KBytes. This means less resource consumption and also less space for bugs. Furthermore, EPOS inflated interfaces try to preserve fidelity to the problem domain, so that application programmers should fell themselves comfortable to use them.

6 Conclusion

In this paper we applied *Application-Oriented System Design* to the design of a high-performance communication system for clusters. The method prevented the monolithic conception of a generic solution in favor of one that scales with application demands. The organization of the corresponding problem domain in reusable components that can be adapted to a given execution scenario and latter arranged in a framework enable the system to be tailored to fulfill the requirements of specific applications.

We also described the use of Application-Oriented System Design in the EPOS project, more specifically in its communication system, which has been implemented for the MYRINET high-speed network. This communication system consists of a collection of applicationready, scenario-independent abstractions (components) that can be adapted to specific execution scenarios by means of scenario-adapters and can be arranged in a statically metaprogrammed framework to produce applicationoriented communication systems. The system is presented to application programmers through inflated interfaces that gather all variations of an abstraction (family members) under a single, comprehensive and natural interface. By programming based on these interfaces, programmers enable EPOS tools to automatically generate an adequate system for their applications.

The results obtained so far are highly positive and help to corroborate the guidelines of *Application-Oriented System Design*, as well as EPOS design decisions. The evaluation of EPOS communication system revealed performance figures that, as far as we are concerned, have no precedents in the MYRINET interconnected PC cluster history. Nevertheless, EPOS is a long term, open project that aims at delivering application-oriented runtime systems to a large universe of applications.

References

- G. Tientcheu, A. Fröhlich, and W. Preikschat. EPOS and Myrinet: Effective Communication Support for Parallel Applications Running on Clusters of Commodity Workstations. In *HPCN 2000*, Amsterdam, The Netherlands, May 2000.
- [2] R. Bhoedjang, T. Rühl, and H. Bal. User-level Network Interface Protocols. *IEEE Computer*, 31(11):53–60, November 1998.
- [3] N. Boden, D. Cohen, R. Felderman, A. Kulawik, C. Seitz, J. Seizovic, and W. Su. Myrinet: A Gigabit-per-Second Local-Area Network. *IEEE Micro*, 15(1):29–36, February 1995.
- [4] K. Czarnecki and U. Eisenecker. Generative Programming: Methods, Tools, and Applications. Addison-Wesley, 2000.
- [5] A. Fröhlich. Application-Oriented Operating Systems. GMD - Forschungszentrum Informationstechnik, Sankt Augustin, 2001.
- [6] A. Fröhlich and W. Preikschat. SMP PCs: A Case Study on Cluster Computing. In *First Euromicro Workshop on Network Computing*, pages 953–960, Västeras, Sweden, August 1998.
- [7] S. Lumetta, A. Mainwaring, and D. Culler. Multi-Protocol Active Messages on a Cluster of SMP's. In *Proceedings of Supercomputing*'97, Sao Jose, USA, November 1997.
- [8] S. Pakin, V. Karamcheti, and A. Chien. Fast Messages: Efficient, Portable Communication for Workstation Clusters and Massively-Parallel Processors. *IEEE Concurrency*, 5(2), June 1997.
- [9] L. Prylli and B. Tourancheau. BIP: a New Protocol Designed for High Performance Networking on Myrinet. In Proceedings of the International Workshop on Personal Computer based Networks of Workstations, Orlando, USA, April 1998.
- [10] H. Tezuka, A. Hori, Y. Ishikawa, and M. Sato. PM: An Operating System Coordinated High Performance Communication Library. In *HPCN 1997*, volume 1225 of *Lecture Notes in Computer Science*, pages 708–717. April 1997.